


SCARAB M65T





ECONOMICAL & ROBUSTTHE SCARAB M65T




ESSENTIAL SIMPLICITY

The M65T is a heavy duty twin-engine sweeper capable of being mounted onto virtually any internationally available 12 to 18 tonne GVW truck chassis. Incorporating all the benefits associated with Scarab equipment, the rugged construction and a carefully selected range of options ensure the M65T delivers outstanding performance in all municipal, urban or heavy duty contracting work.

The M65T can be supplied as a completely built machine from the factory or for specific markets can be supplied as an Export Skid Unit for local mounting in the country of destination.

Whatever the application, wherever the location, the M65T is a cost-effective solution for the demanding owner.



Single sweep or Dual sweep configuration.

Trailed widesweep brush is adjustment-free and designed to ensure parallel usage. Robust steel suction nozzle for durability.

Short suction hoses are an easy and low-cost replacement.

Trailed channel brush mechanism with adjustable brush-pressure control option.


Self-contained design which simplifies installation and commissioning.

Dust-suppression jets are fitted to all brushes, nozzles and includes a front spray bar.

All sweep gear and other grey parts are shot blasted and powder coated.







Safe and easy access to the auxiliary engine and filters via a large dedicated service platform.

A safety hopper prop automatically engages when the

Totally corrosion resistant glass reinforced plastic water tank is mounted under the hopper and provides the best weight distribution whilst driving and sweeping.

All external automotive electrical components are IP67 weatherproof rated for additional reliability.



POWER & CONTROL SCARAB TWIN DRIVE

The M65T has been designed for operators who prefer a twin-engine configuration but who also wish to benefit from the very best in sweeper design and technology.

All the qualities that make Scarab the sweeper of choice for so many operators around the world are incorporated in the M65T.

QUIET, EFFICIENT POWER IN A SELF-CONTAINED UNIT

AUXILIARY ENGINE

The quiet low-emission engine was selected for its ability to provide ample power at low rpm, with reduced fuel consuption and industry leading service intervals and without the need for Adblue.

Its position, between hopper and cab, affords ease of access for servicing. All engine filters and main service points can be reached from the large service platform.

HYDRAULIC SYSTEM

The Scarab fluid drive system is directly coupled to the auxiliary engine. By eliminating drive belts, gearboxes and flywheel couplings, it ensures quiet, efficient sweeping and suction performance and a high degree of reliability.

All the hydraulic control components are housed in a secure locker and steel piping is used throughout.

The hopper is completely manufactured from strong, corrosion and abrasion resistant 4003 Stainless Steel, shot blasted with chrome before a two pack epoxy primer is applied followed by a hard wearing top coat.

The Hopper is fitted with lockers on both sides for additional storage.

Particulate screening via a hinged stainless steel mesh filter - swings down for ease of cleaning and access to the stainless steel inlet cone.











POWERFUL & RELIABLE SUCTION PERFORMANCE

stainless steel centrifugal impellor positioned to produce an ficient airflow path for high suction performance and reduced

e auxiliary engine is infinitely variable from 1200 RPM - 1550 RPM nis provides more than enough power for municipal or heavy duty ork whilst a 1700 RPM fan boost is available for resurfacing and ugher environments ensuring a clean sweep everytime.

Improving air quality is a daily challenge for many municipalities. The use of sweepers to reduce dust particulates in public areas is a common practice.

The M65T has been awarded the 3 Star EUnited PM10 standard and is more than capable of collecting and supressing particulate matter sized less than 10µm.

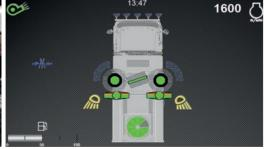


CANbus COMMAND & CONTROL

personnel.



Scarab's CANbus control system has revolutionised the way sweepers are sweeping configuration and operated and maintained. Intuitive controls and a conveniently including warnings and regular positioned colour monitor provide service reminders. Real-time comprehensive levels of feedback monitoring and data-logging to both operating and service provides valuable assistance in resolving problems and achieving



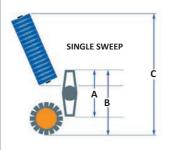
A graphical display indicates the condition of the vehicle systems

optimum machine performance without the need for connection to a computer.

Scarab CANbus includes universal connectors for fitment of Global positioning System (GPS) and the option of real-time data via telematic up-link.

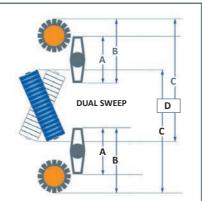
STANDARDM65T FEATURES

SWEEPING WIDTHS (Based on a typical 15 tonne GVW chassis)



Α	Suction Nozzle Only	740 mm
В	Nozzle & Side Brush	. 1135 mm
С	Nozzle, Side Brush & Widesweep	. 2075 mm
D	Simultaneous Dual Sweep	. 3200 mm

Slight variations to the foregoing dimensions can occur according to individual chassis



WEIGHTS & DIMENSIONS

TYPICAL PAYLOAD POTENTIAL

SCARAB EQUIPMENT WEIGHT

TYPICAL DIMENSIONAL DATA

LENGTH OVERALL	6100 mm
WHEELBASE	
WIDTH OVERALL	2400 mm
OVERALL HEIGHT - HOPPER LOWERED/HOPPER RAISED	3100/4735 mm

CAPACITIES

- * Calculated in accordance with European Standard EN15429.
- $\ensuremath{^{**}}$ The option of an additional water tank is available subject to chassis selected.

ENHANCEMENTS

UPGRADE YOUR M65T





OPTIONS (Other options & operator specific requirements are available upon request)

WATER

High-pressure / High Volume Pump with hand lance and self-retracting hose reel
Additional Dust Suppression for Suction Tubes (additional jets at the top of the suction tube)
Simultaneous Wash & Sweep

**Additional Water Tank between auxiliary engine and chassis cab

BRUSHES

Dual Sweep (A second Channel Brush on opposite side of the sweeper + Swivelling Widesweep)

Simultaneous Dual Sweep (both Channel Brushes + Swivelling Widesweep)

Adjustable Pressure Control for Channel Brushes and Widesweep

Auxiliary Channel Brush

SUCTION SYSTEM

Rear-mounted swing-out Wander Boom (Left Hand or Right Hand mounting)
Polyurethane coating of suction path components

MISCELLANEOUS

CCTV Camera to offside brush and/or rear of vehicle

Rear inspection door with access ladder

Centralised lubrication system (either manual or automatic)

Alternative or additional beacons (e.g. Xenon)

Work Lights

The M65T sweeper can be fitted to most internationally available truck chassis from from a range of manufacturers including: DAF, MAN, MERCEDES, RENAULT, IVECO, VOLVO, HINO, INTERNATIONAL, UD and VW







SCARAB SWEEPERS LTD Pattenden Lane Marden, Tonbridge Kent, U.K TN12 9QD

T +44 (0) 1622 831006 F +44 (0) 1622 832417

www.scarab-sweepers.com

