#### LOADALL COMPACT AGRICULTURAL RANGE






# BIG POWER FOR SMALL SPACES

JCB has a proven track record of designing and manufacturing world-leading agricultural telescopic handlers. Joining the current 525-60 is the latest new AGRI Loadall model, the 530-60. With compact designs offering greater manoeuvrability, along with unrivalled visibility, reliability, comfort, efficiency and of course superb build quality, these Loadalls are built for maximum productivity on any farm.



#### BIG PRODUCTIVITY

Even with a compact design, the 525-60 and 530-60 AGRI Loadalls are true 6m machines, delivering maximum productivity in small spaces around the farm.





### GREATER MANOEUVRABILITY

2 speed hydrostatic transmissions make it easy for operators to achieve precise movements in tight spaces.



#### **BIG EFFICIENCY**

The 525-60 and 530-60 Loadalls have engines and transmissions that are designed for highly demanding agricultural needs.





#### CONSTANT IMPROVEMENT

Since 1977, JCB has constantly developed greater efficiency into JCB Loadall hydraulic and engine systems.

#### BIG QUALITY

Pump and motor transmission units create a simple, precise driveline with increased pushing power, designed to deliver when working with muck and litter in sheds.



#### **BUILT TO LAST**

Using advanced production processes and premium componentry, Loadalls are renowned for their build quality and reliability.



#### **BIG COMFORT**

Accommodating operator preferences, the 525-60 and 530-60 have an ergonomic and comfortable design for long hours working on the farm.





## ENHANCED OPERATOR VISIBILITY

Split stable door, tinted cab glass and new and improved mirrors, boost all-round visibility.

#### **BIG SUPPORT**

Our patented Adaptive Load Control System allows the operator to drive seamlessly without hindering productivity and ensuring stability.




#### **SAFE AT ALL TIMES**

Our cabs are ROPS and FOPS certified, options include heated and air suspension seat plus LED work lights, keeps you comfortably working day and night.




#### LOADALL COMPACT AGRICULTURAL RANGE



#### SPECIFICATION

MODEL		525-60 AGRI	525-60 AGRI PLUS	530-60 AGRI SUPER
Lift height	m	6	6	6.09
Lift capacity	kg	2500	2500	3000
Maximum engine power	hp/kW	74/55	74/55	130/97
Maximum speed	kph	25	30	40
Lift capacity at full height	kg	1750	1750	2000
Lift capacity at full reach	kg	800	800	1250
Overall height (over cab)	m	1.97	1.97	2.02/2.14
Overall width (over tyres)	m	1.84	1.84	2.01 / 2.1



#### STANDARD FEATURES\*

- 3 steer modes
- Wide core cooling pack
- Reverse engine fan
- Single lever joystick
- JCB adaptive load control

- 6x work lights
- Auxiliary hydraulic venting
- JCB VariSpeed
- Smooth Ride Boom Suspension
- JCB LiveLink Telematics

\*may be model or territory dependant



# BIG POWER FOR SMALL SPACES





